



Home Elevators

Live in your home with comfort and style




Why a residential elevator

Make your life more comfortable with a Garaventa Lift Solution

- Comfortably overcome any barriers and tiring stairs.
- Reduce heavy lifting when transporting storage, laundry or groceries.
- An investment for your future accessibilty needs.
- Choose from a variety of materials and finishes to fit your style and taste.
- Our elevators are easy to install, especially in existing buildings.
- Make daily routines easier!
- A Garaventa Home Elevator will quickly become part of everyday life.





Why Garaventa Lift



Garaventa Lift has been moving people since 1928. Our products have always stood the test of time.

We began by building ropeways in the Swiss Alps. Garaventa Lift has since become a global organization, representing reliability, safety, and innovation. For over 90 years we have been designing the best mobility solutions for people to make every move comfortable and safe.

Our secret?

Customer proximity all the way, from the choice of the home elevator to after installation.

Consultation





Installation



Servicing



Bring efficiency to your home



Add value to your home

A Garaventa Lift Home Elevator significantly increases the value of your house while other accessibility solutions can decrease the resale value. Compared to the costs of moving, a home elevator is a small investment that gives you and your family the peace of mind for now and for your future.

Few steps in simplicity

Comfortably overcome the few entrance steps and, why not, bring in the shopping bags too. Your guests will be impressed by the style and will appreciate the comfort and ease that a Garaventa Lift Home Elevator brings to your home.

Bring efficiency to the core

Garaventa Lift residential home elevators and lifts are comfortable, quiet and have low energy consumption. So you can be comfortable and feel good about the environment.

Door and Gate Packages

Premium Package

Sliding elevator hall doors and sliding elevator car doors

 The hallway landing doors engage with the car doors when the elevator is at the landing.

Car Door Colors

Standard: White • Black

Optional: Stainless Steel • Custom RAL Color

Glass with Stainless Steel Frame

Landing Door Colors

Standard: Primed Ready for On-site Paint

Optional: Stainless Steel •

Glass with Stainless Steel Frame





Upgrade Package

Swinging hall doors with sliding elevator car doors

- Inside elevator cab is equipped with automtic 3-speed sliding doors
- The hallway landing doors are swinging passage doors.

Car Door Colors

Standard: White • Black

Optional: Stainless Steel • Custom RAL Color

Glass with Stainless Steel Frame





Standard Package

Swinging hall doors with accordion car gates

 Accordion gate(s) can be provided with optional automatic gate operator(s).

Standard Gate Panels

Standard gates include three clear acrylic vision panels.







Antique White Bla

Black

Optional Gate Panels

Bronze Acrylic • Clear Acrylic • Perforated Aluminum • Solid Panles Only (without the three standard acrylic vision panels)





Cab Wall Selections



Veneer Panel (Standard)




Aluminum and Glass Panel (Upgrade)



Design It Yourself / MDF Walls (Optional)



Raised Panel* (Upgrade)



Melamine Panel (Optional)



Recessed Panel* (Upgrade)

Wall Materials

















*Raised- and Recessed Panel only available in Maple, Red Oak and Cherry.

Melamine Colors



Antique

White



Maple

Dark

Maple








NOTE: With Upgrade or Premium sliding door packages, melamine walls are only available in black or white.

Choose from a wide variety of accessories

Car Operating Panels (COP), Hall Stations, Handrails, Lights





Premium and Elite Fixtures

Brushed

Stainless Steel

With a sharper and smoother design, graceful curves and stylish durability, the Premium and Elite Lines combine luxury and convenience without compromising style. COP matches hall stations and call button with a finish back-plate. Hinges for all COP panels to assist with service and maintenance are included. Optional digital floor display I-Button and key fobs. Enhance security are available.

Standard Brushed

Stainless Steel

Standard Fixtures

With a digital floor display, floor selection buttons and emergency stop/alarm button, our Standard Fixture line includes safety and security. Technology is at the core of the design and it focuses on details such as an integral telephone providing a solid and comfortable feel to both the Car Operating Panels and the Hall Stations.

Applications - Sliding doors in action











Applications - Make room for light








Applications - Perfectly Integrated











Specifications - Elvoron

Overhead Clearances Required:	Hydraulic Drive	In-Line Drive	In-Line Drive w/Controller at top of hoistway (MR II Small Only)
84" Cab height - standard door pkg.	96" (2438 mm)	96" (2438 mm)	108" (2743 mm)
84" Cab height - upgrade / premium door pkg.	96" (2438 mm)	96" (2438 mm)	114" (2896 mm)
96" Cab height - standard door pkg.	108" (2743 mm)	108" (2743 mm)	120" (3048 mm)
96" Cab height - upgrade / premium door pkg.	108" (2743 mm)	108" (2743 mm)	120" (3048 mm)

Rated Load: Standard 1,000 lbs (455 kg)

Speed: 40 ft/min (12.2 meters/min) nominal speed

Travel Range: Up to 50 feet (15.2 m) | For Hydraulic drive: Up to 42 feet 6 inches (13 m)

Stops: Up to 8 stops (in-line drive), up to 6 stops (hydraulic drive)

Standard Controls: Fully automatic push button operation | Digital floor indicator in car | Automatic car lighting upon entry | 2 tone illuminated push buttons

Standard Safety Features: Battery-powered emergency lowering | Safety braking system | Car door and hall door safety monitoring system | Emergency stop and alarm

Hydraulic Drive System: 1:2 cable hydraulic drive | Quiet submersed pump and motor | Two-speed valve for smooth start and stop

In-Line Drive System: Geared direct drive motor | Variable frequency drive for smooth start and stop | Speed monitor

Power Requirements: 230 VAC single phase | Optional 208 VAC 3 phase (Hydraulic Drive only)

Popular Options: Premium or Elite fixtures | 3-speed sliding doors

Flooring: By others to match the home decor | Minimum 1/8" thick | Maximum 3/4" thick

Warranty: 2 year standard warranty | Optional additional 5 year extended warranty to 7 years (North America Only)

For more dimensional information, refer to the **Design and Planning** guide.






More questions about home elevators and lifts?

Garaventa Lift

T 604 594 0422 · **T** 800 663 6556 (toll free North America) **E** info@garaventalift.com · **I** www.garaventalift.com



© Garaventa Lift. As we are continuously improving our products, specifications outlined in this brochure are subject to change without notice.